
Crossing Cross-Entropy: The Power of Provably Faithful Interpretability

J. Setpal

October 10, 2024

Mathematical Foundations of DL

Contrastive Optimization



<<p>< □ > < 同 > <</p>

nge 2/11

Э

What is Interpretability?




Interpretability within Machine Learning is the **degree** to which we can understand the **cause** of a decision, and use it to consistently predict the model's prediction.

What is Interpretability?



Interpretability within Machine Learning is the **degree** to which we can understand the **cause** of a decision, and use it to consistently predict the model's prediction.

Traditionally, interpretability & performance is seen as a trade-off.^a



Interpretability within Machine Learning is the **degree** to which we can understand the **cause** of a decision, and use it to consistently predict the model's prediction.

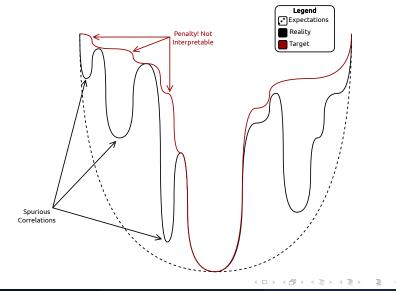
Traditionally, interpretability & performance is seen as a trade-off.^a

Our work demonstrates a deep intersect between these two *seemingly* orthogonal research foci.

^aDziugaite, Ben-David, Roy. [Arxiv 2020]

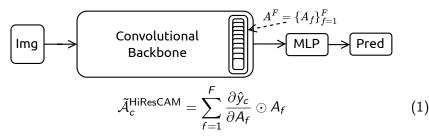
Overarching Motivation

Goal: Constrain learning to interpretable "sanity checks".



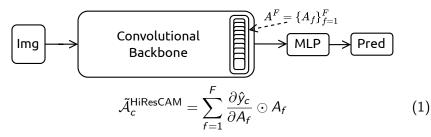
Contrastive Activation Maps (1/2)

HiResCAMs are a provably faithful interpretability technique:



Contrastive Activation Maps (1/2)

HiResCAMs are a provably faithful interpretability technique:



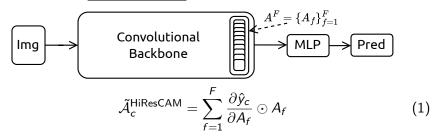
Provably faithful because:

$$\hat{y}_{c} = \sum_{d_{1},d_{2}}^{D_{1},D_{2}} \tilde{\mathcal{A}}_{c,d_{1},d_{2}}^{\mathsf{HiResCAM}} + b_{c}$$
 (2)

Mathematical Foundations of DL

Contrastive Activation Maps (1/2)

HiResCAMs are a provably faithful interpretability technique:



Provably faithful because:

$$\hat{y}_{c} = \sum_{d_{1},d_{2}}^{D_{1},D_{2}} \tilde{\mathcal{A}}_{c,d_{1},d_{2}}^{\mathsf{HiResCAM}} + b_{c}$$
 (2)

However, softmax-activated multi-class classification relies on **inter-class logit differences**^{!!!}, while HiResCAMs only re-construct *absolute values*.

To recover logit differences, we define ContrastiveCAMs:

$$\tilde{\mathcal{A}}_{(c_{t},c_{t'})}^{\text{contrastive}} \coloneqq \left\{ \tilde{\mathcal{A}}_{c_{t}}^{\text{HiResCAM}} - \tilde{\mathcal{A}}_{c_{t'}}^{\text{HiResCAM}} \right\}_{c_{t'} \in c \setminus c_{t}}^{|c|-1}$$
(3)

¹with subtle changes to the architecture

To recover logit differences, we define ContrastiveCAMs:

$$\tilde{\mathcal{A}}_{(c_{t},c_{t'})}^{\text{contrastive}} := \left\{ \tilde{\mathcal{A}}_{c_{t}}^{\text{HiResCAM}} - \tilde{\mathcal{A}}_{c_{t'}}^{\text{HiResCAM}} \right\}_{c_{t'} \in c \setminus c_{t}}^{|c|-1}$$
(3)

Next, we can now define an objective equivalent to cross-entropy:1

$$\max_{\theta} \sum_{d_1,d_2}^{D_1,D_2} \tilde{\mathcal{A}}_{(c,c'),d_1,d_2}^{\text{contrastive}} \ \forall c' \in \mathbb{Z}_+(|c|-1)$$
(4)

¹with subtle changes to the architecture

Mathematical Foundations of DL

Contrastive Optimization

To recover logit differences, we define ContrastiveCAMs:

$$\tilde{\mathcal{A}}_{(c_{t},c_{t'})}^{\text{contrastive}} := \left\{ \tilde{\mathcal{A}}_{c_{t}}^{\text{HiResCAM}} - \tilde{\mathcal{A}}_{c_{t'}}^{\text{HiResCAM}} \right\}_{c_{t'} \in c \setminus c_{t}}^{|c|-1}$$
(3)

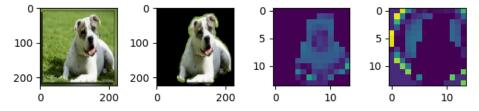
Next, we can now define an objective equivalent to cross-entropy:1

$$\max_{\theta} \sum_{d_1,d_2}^{D_1,D_2} \tilde{\mathcal{A}}_{(c,c'),d_1,d_2}^{\text{contrastive}} \ \forall c' \in \mathbb{Z}_+(|c|-1)$$
(4)

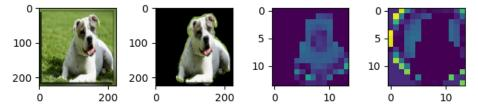
With one key difference: we've preserved spatial information.

¹with subtle changes to the architecture

We evaluated models trained using Cross-Entropy Loss using ContrastiveCAMs:

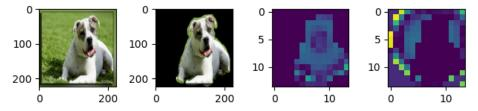


We evaluated models trained using Cross-Entropy Loss using ContrastiveCAMs:



Problem Statement: For image classification tasks, Cross-Entropy motivates learning *spurious correlations*.


We evaluated models trained using Cross-Entropy Loss using ContrastiveCAMs:



Problem Statement: For image classification tasks, Cross-Entropy motivates learning *spurious correlations*.

Provided the target class contains the largest logit, cross-entropy is happy.

We evaluated models trained using Cross-Entropy Loss using ContrastiveCAMs:



Problem Statement: For image classification tasks, Cross-Entropy motivates learning *spurious correlations*.

Provided the target class contains the largest logit, cross-entropy is happy.

We can use ContrastiveCAMs to optimize our network under a "foreground-only" constraint!

Mathematical Foundations of DL

October 10, 2024

Contrastive Optimization

Cross-Entropy Loss is defined as follows:

$$\mathcal{J}(y, \hat{y}) = -\sum_{c \in C} y_c \log(\sigma_{\text{softmax}}(\hat{y}_c))$$
(5)

臣

Contrastive Optimization

Cross-Entropy Loss is defined as follows:

$$\mathcal{J}(y, \hat{y}) = -\sum_{c \in C} y_c \log(\sigma_{\text{softmax}}(\hat{y}_c))$$
(5)

We derive cross-entropy as function of ContrastiveCAMs, then **penalize the background**:

$$\mathcal{J}(\{\tilde{\mathcal{A}}_{c,i}^{\text{contrastive}}\}_{i}^{|c|}, h, c) = \\ -\log\left(\frac{1}{\sum_{i} \exp\left(-\sum h \odot \tilde{\mathcal{A}}_{(c,i)}^{\text{contrastive}} + \sum |(1-h) \odot \tilde{\mathcal{A}}_{(c,i)}^{\text{contrastive}}|\right)}\right)$$
(6)

Э

Contrastive Optimization

Cross-Entropy Loss is defined as follows:

$$\mathcal{J}(y, \hat{y}) = -\sum_{c \in C} y_c \log(\sigma_{\text{softmax}}(\hat{y}_c))$$
(5)

We derive cross-entropy as function of ContrastiveCAMs, then **penalize the background**:

$$\mathcal{J}(\{\tilde{\mathcal{A}}_{c,i}^{\text{contrastive}}\}_{i}^{|c|}, h, c) = \\ -\log\left(\frac{1}{\sum_{i} \exp\left(-\sum h \odot \tilde{\mathcal{A}}_{(c,i)}^{\text{contrastive}} + \sum |(1-h) \odot \tilde{\mathcal{A}}_{(c,i)}^{\text{contrastive}}|\right)}\right)$$
(6)

The model learns to:

- 1. Use *only* the foreground to base it's prediction.
- 2. Treat the **background as noise**, and <u>learn invariance to it</u>.

In-distribution fine-grained image classification on Oxford-IIIT Pets:

Method	Valid CE Loss	Train Acc	Valid Acc
Cross-Entropy	3.605	5.1%	5.2%
Interpretable (Ours)	3.159	96.9%	51.5%

Э

In-distribution fine-grained image classification on Oxford-IIIT Pets:

Method	Valid CE Loss	Train Acc	Valid Acc
Cross-Entropy	3.605	5.1%	5.2%
Interpretable (Ours)	3.159	96.9%	51.5%

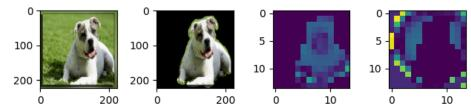
Out-of-Distribution generalization performance on Dogs v/s Cats dataset:

Method	Accuracy	
Cross-Entropy	77.0%	
Interpretable (Ours)	83.4%	

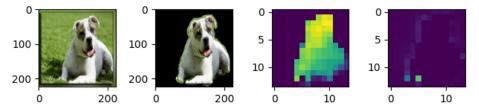
Э

Results (so far) (2/2)

Before:



After:



Contrastive Optimization

We're targeting the following next steps:

- 1. Exploring a level deeper: unpacking $\sum_{f=1}^{F} A_f$.
- 2. Identifying the cause of the generalization gap in multiclass setting.
- 3. Evaluating adversarial robustness.
- 4. Mechanistic Interpretability study (circuit identification).
- 5. Evaluating the approach at scale, using ImageNet-S.

We're targeting the following next steps:

- 1. Exploring a level deeper: unpacking $\sum_{f=1}^{F} A_f$.
- 2. Identifying the cause of the generalization gap in multiclass setting.
- 3. Evaluating adversarial robustness.
- 4. Mechanistic Interpretability study (circuit identification).
- 5. Evaluating the approach at scale, using ImageNet-S.

Long-Term Objective: Build proof-backed approaches to optimization that learn **intrinsically interpretable neural networks**.

Have an awesome rest of your day!

Slides: https://cs.purdue.edu/homes/jsetpal/slides/cont-opt.pdf Code: https://dagshub.com/jinensetpal/contrastive-optimization

Homepage: https://jinen.setpal.net/